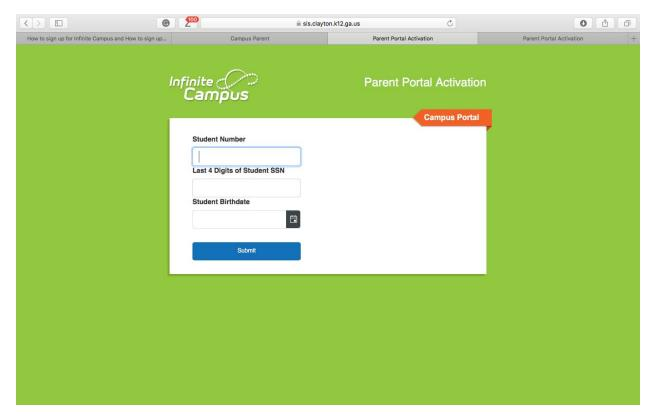
How to sign up for Infinite Campus and How to sign up for SummerTime Learning Program

If it is your first time logging into Infinite Campus follow these steps:

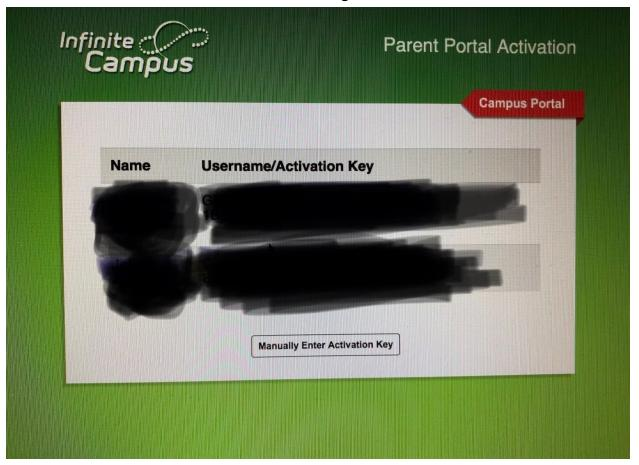
Step: 1 You will need three things first
The child's Student ID number
The last four of their SSN
And their Birthdate



Link:

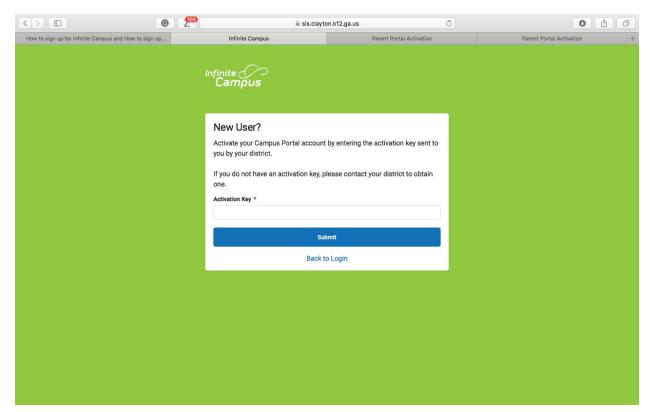
https://sis.clayton.k12.ga.us/campus//K12_Custom/cParent/index.jsp?appN ame=clayton

This will give you an Activation code which will look like this Your first and last name and then a 16 digit code.



Example: (Jane Doe GUID: YX6789NT8765096T) (John Doe GUID: N6543332HGVV889)

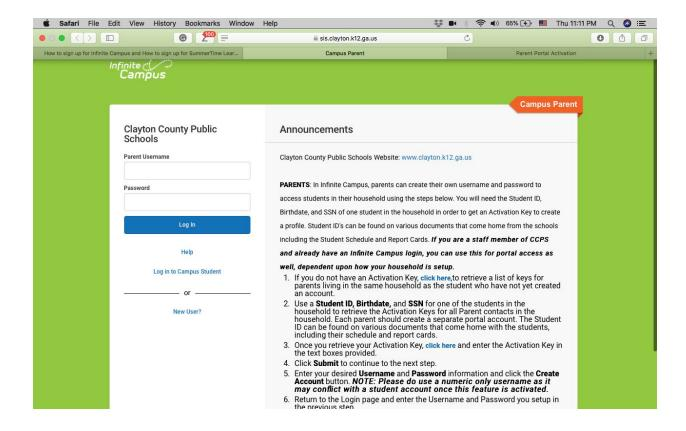
With this code you will copy and paste it to the space in the link below or go to the new user on the Infinite Campus login page.



Link: Infinite Campus

This will enable you to create a user and passcode to log into Infinite Campus

How to Sign up for SummerTime Learning Program

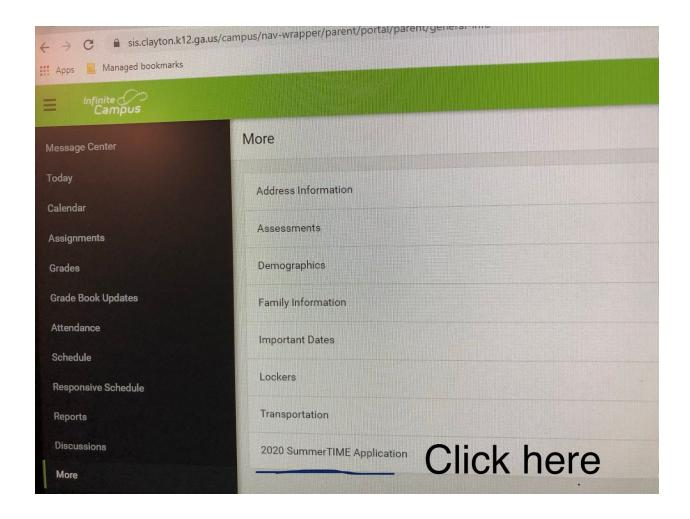


Link: Campus Parent - Clayton County Public Schools

Once you log into the Parent Portal follow these steps.

Step 1: Open the tabs to the right-hand side and select More located at the bottom of the drop down bar.

Step 2: Once you select the option more a white page will pop up. Go to the bottom of the screen and select the option Summertime Learning.



This will open up the Summertime Learning Application. Please make certain that you press the submission button before you exit.

If you have any issues with logging in or forget your user and password please contact the parent liaison. If you have any questions about the program please email summerlearninginfo@clayton.k12.ga.us

Thank you.